Global Growth Survey Results

1. Please indicate which region you live in.

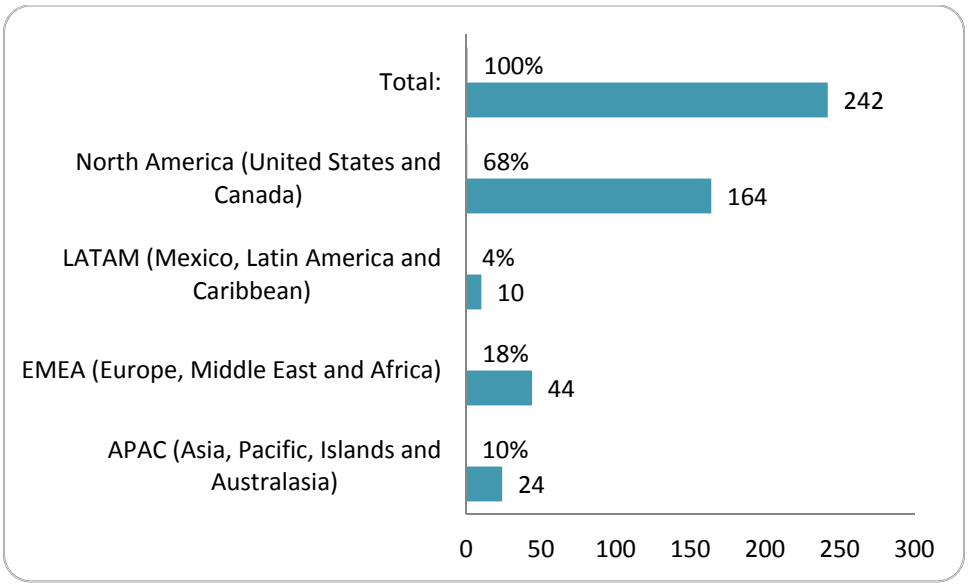

2. How long have you been a PASS member?

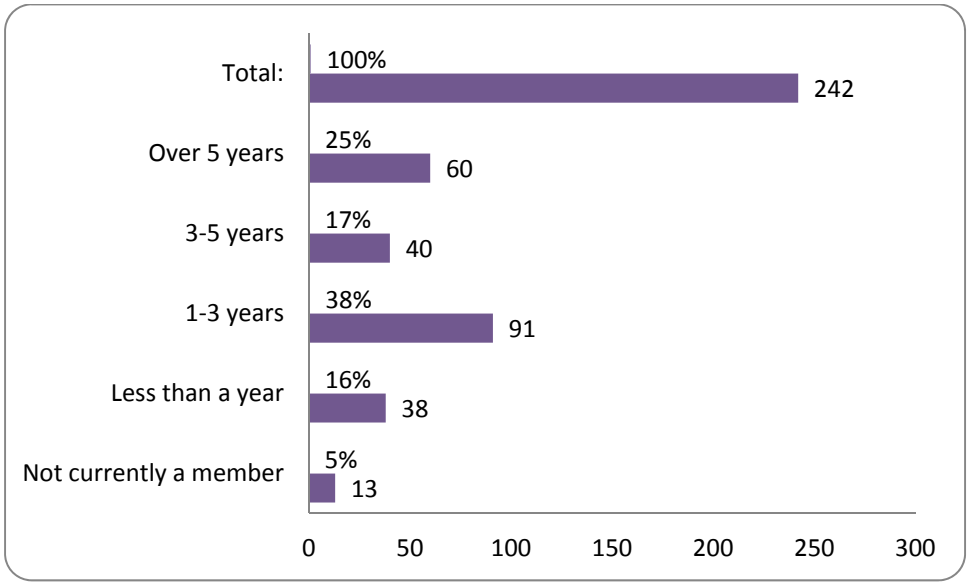

3. Did you vote in the last PASS Board election?

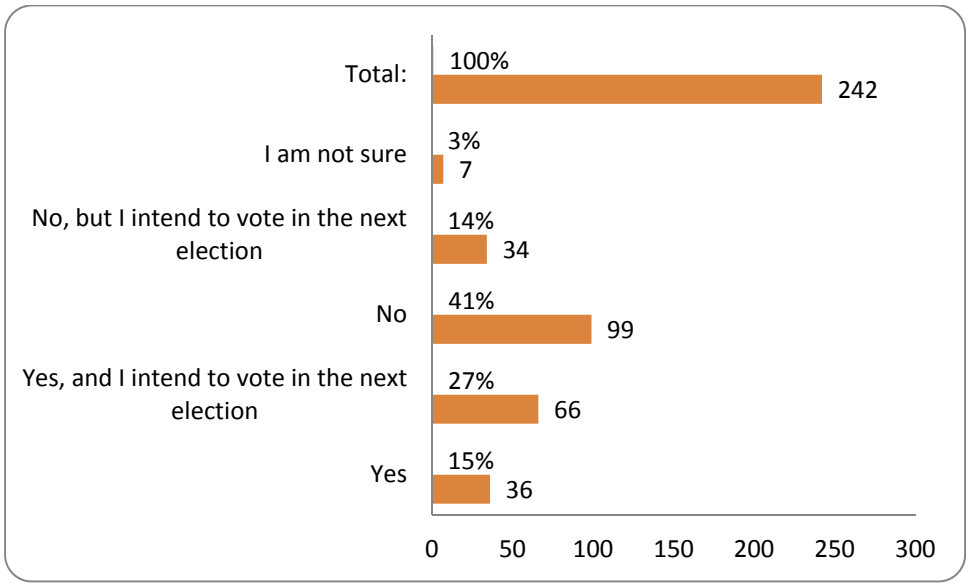

4. Have you ever organized a user group meeting or event for the SQL Server community?

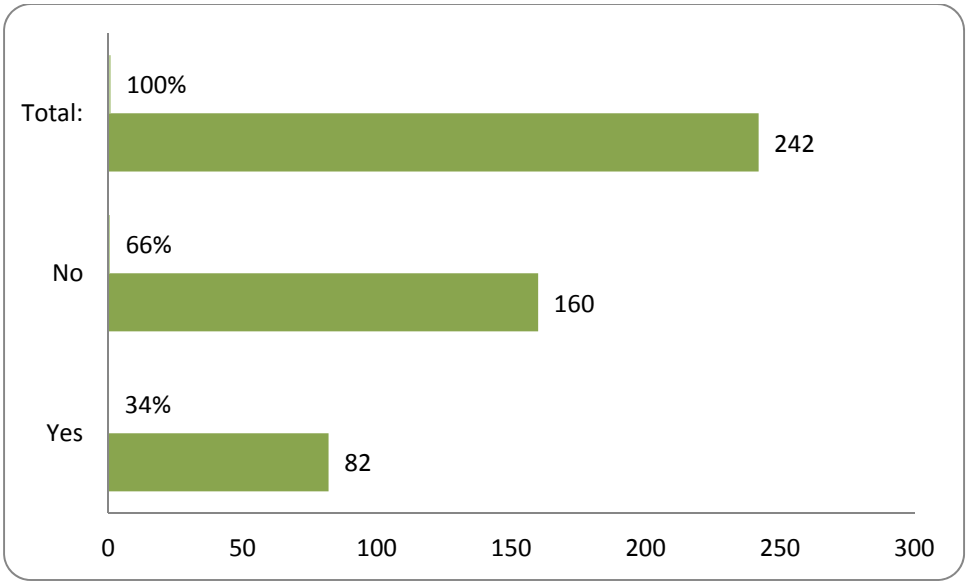

5. If yes, how well do you think PASS supports your efforts as a community leader?

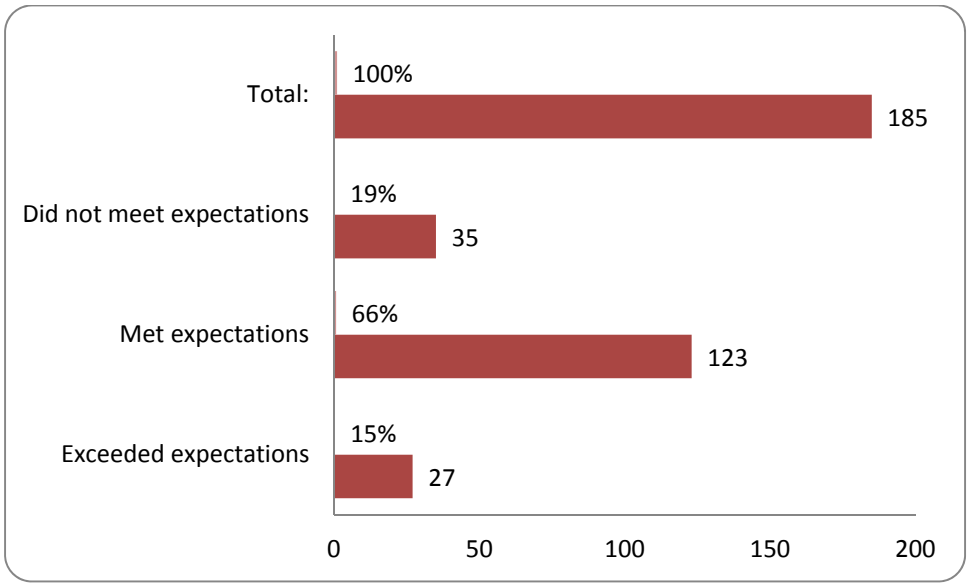

6. Have you ever attended a SQL Server Community event? (Either run by PASS or another organization/individual).

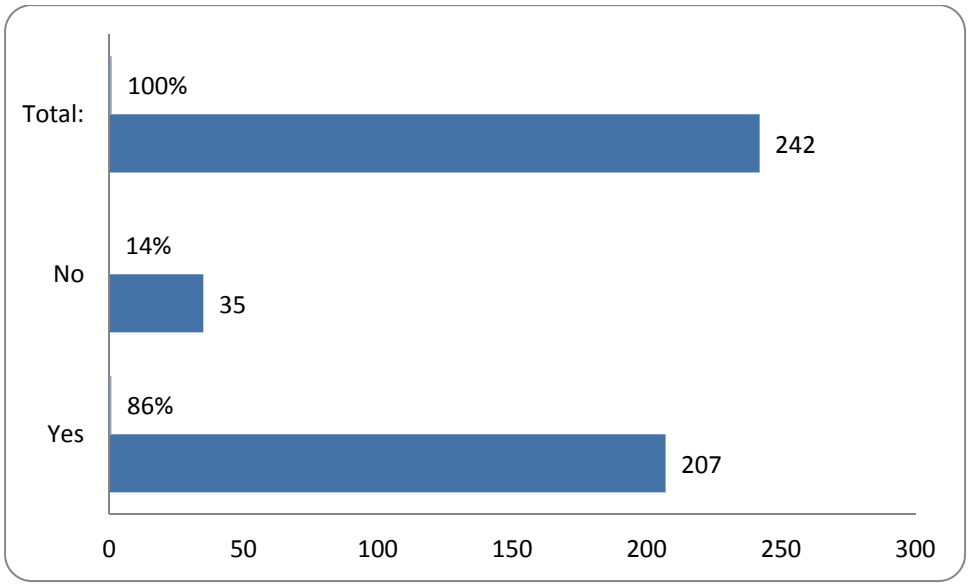

7. How active is the SQL Server community in your area?

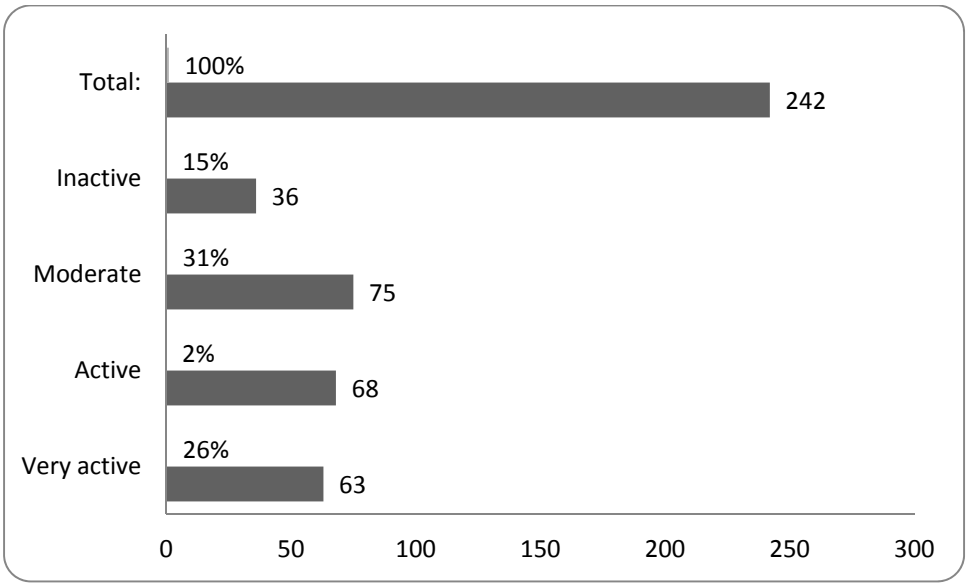

8. Have you read the Global Growth vision document and/or visited the Global Growth website?

First number is the count of respondents selecting the option. Second % is percent of the total respondents selecting the option	**Yes**	**No**
	1	2
Global Growth vision document	70, 29%	172, 71%
Global Growth website	67, 28%	175, 72%

Global Growth Survey Results

9. Please rank the following Global Growth initiatives in order of importance. '1' representing the initiative of most importance to you.

First number is the count of respondents selecting the option. Second % is per cent of the total respondents selecting the option	**1**	**2**	**3**	**4**	**5**	**6**
Improved international event support	36, 15%	43, 18%	51, 21%	56, 23%	31, 13%	25, 10%
Improved PASS Chapter/ user group support	88, 36%	83, 34%	32, 13%	24, 10%	12, 5%	3, 1%
Localized communications (receiving information on learning opportunities or events applicable to you)	75, 31%	69, 29%	43, 18%	34, 14%	14, 6%	7, 3%
Translated SQL Server educational content	17, 7%	21, 9%	44, 18%	51, 21%	75, 31%	34, 14%
Translated PASS Connector newsletter	2, 1%	13, 5%	21, 9%	39, 16%	86, 36%	81, 33%
Representative governance structure (changing Board seats to be more representative of international regions outside US / Canada)	24, 10%	13, 5%	51, 21%	38, 16%	24, 10%	92, 38%

Global Growth Survey Results

10. Please rank the following growth factors for what you believe to be the greatest indicator of success for the PASS Global Growth initiatives. '1' represents the greatest level of success.

First number is the count of respondents selecting the option. Second % is per cent of the total respondents selecting the option	**1**	**2**	**3**	**4**
Increased international members	78, 32%	84, 35%	52, 21%	28, 12%
Increased international representation on the Board	32, 13%	48, 20%	77, 32%	85, 35%
Increased international SQL server events	97, 40%	76, 31%	58, 24%	11, 5%
Increased translated educational content	35, 14%	34, 14%	55, 23%	118, 49%

11. Do you support the proposed Board structure that introduces regional Director seats?

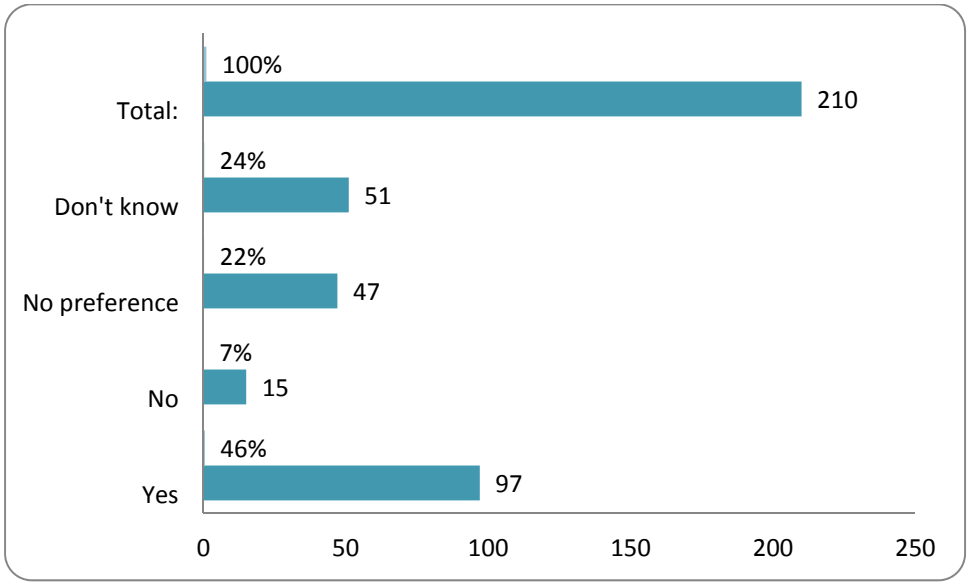

12. Do you feel the proposed Global Growth initiatives will have a positive effect on the SQL Server Community? Please comment and/or choose from the options displayed.

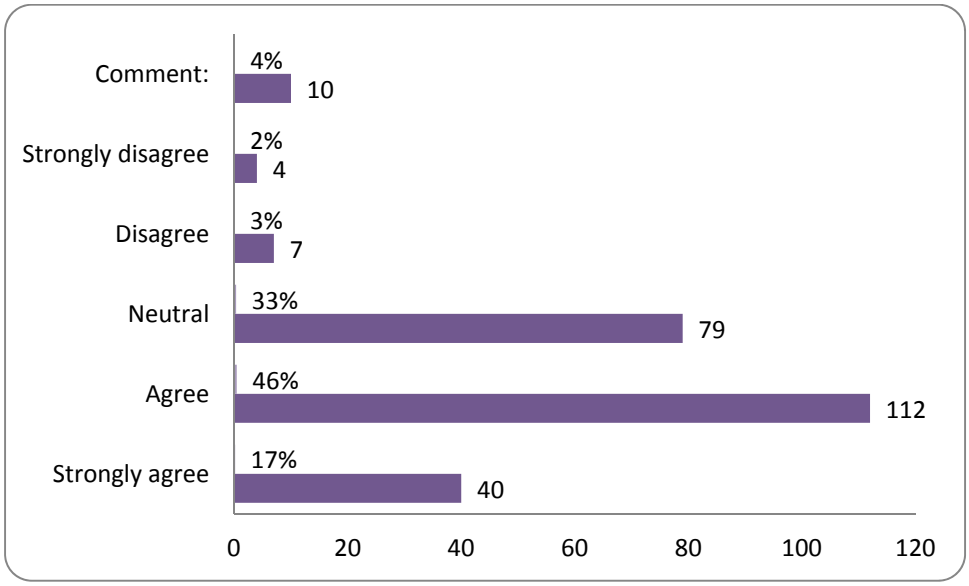
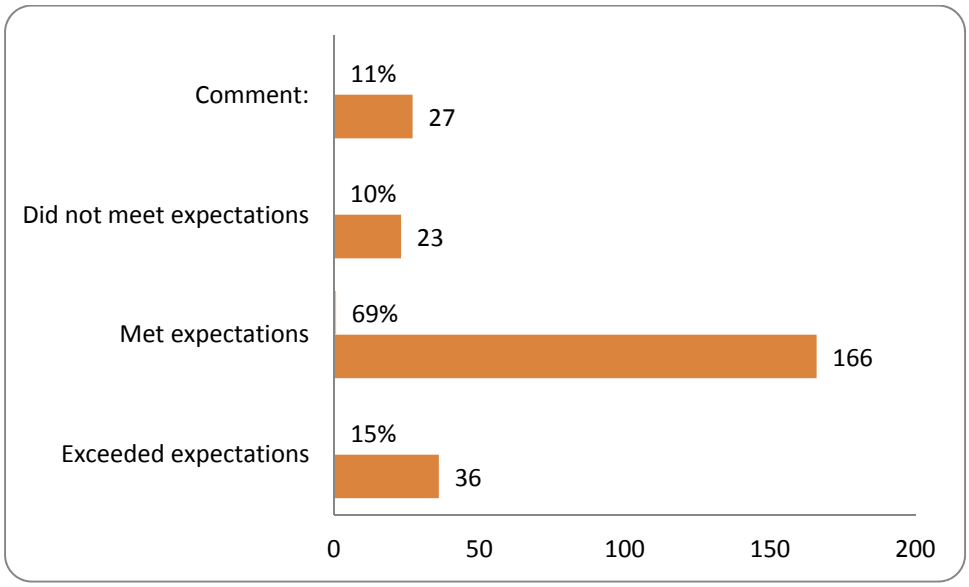
13. Please rate PASS' efforts on engaging the community for feedback regarding the organization's Global Growth initiatives. PASS' community feedback channels have included: Global Growth microsite, Twitter chats, Feedback forum, Live 'Town Hall' meetings as well as Connector and blog posts.